ABC NEWS/WASHINGTON POST POLL: 2016 Election Tracking No. 6 EMBARGOED FOR RELEASE AFTER 7 a.m. Friday, Oct. 28, 2016

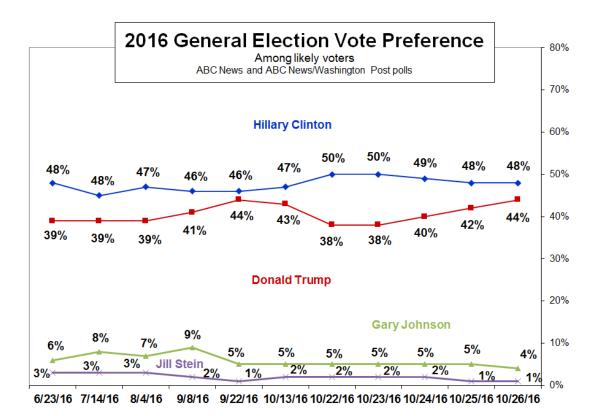
Contest Narrows, Expectations Not

Presidential preferences have narrowed in the ABC News/Washington Post tracking poll – but not expectations of the outcome.

Fifty-nine percent of likely voters say they expect Hillary Clinton to win the election, essentially the same was it was in early September. That includes nearly all of her own supporters and a fifth of Donald Trump's.

There are vast divisions, as well, on the question of vote fraud: More than nine in 10 Clinton supporters think votes nationally will be counted accurately; just 50 percent of Trump's agree. And 70 percent of Trump backers think voter fraud is common. A mere 11 percent of Clinton's say the same.

Vote preferences, for their part, show the narrowest division in the tracking poll to date, with 48 of likely voters for Clinton, 44 percent for Trump. Trump's gained 6 points since the start of tracking, while Clinton's -2 (not a significant change). This reflects slight shifts in intended turnout and recent consolidation for Trump in his party.

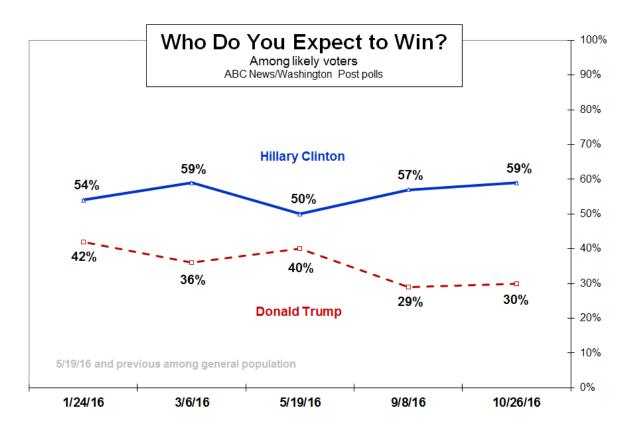


The results show sharp differences from the first four nights of tracking – immediately after a very difficult two weeks for Trump – compared with the past three nights, as those controversies have receded to some extent. Given that these are the two least popular presidential candidates in ABC/Post polling history, ambivalence about turning out looks to be a factor.

Two elements specifically are at play in the tracking trends in this poll, produced for ABC by <u>Langer Research Associates</u>. One is a slight rise this week in the share of Republicans and Republican-leaning independents who emerge as likely voters. The other is consolidation in their support for Trump, from 78 percent on the weekend to 84 percent now. That may have been personified Wednesday night by Sen. Jason Chaffetz, R-Utah, who said Oct. 7 that he would not endorse Trump ("I'm out"), but now says he'll vote for him.

Shifts of this size have occurred in ABC News and ABC News/Washington Post tracking polls in two previous elections. In 1996, Bill Clinton went from a 19- to a 10-point lead over Bob Dole in five days. In 1992, a particularly wild ride, Bill Clinton went from +14 to +7 against George Bush in four days; back to +19 in the next four days; back to +11 in four more days; and then dropped further, to +3, toward the end of the race. Final estimates in both polls were accurate.

EXPECTATIONS – It's notable that even as vote preference results show movement this week, expectations don't. In early September, 57 percent of likely voters expected Clinton to win, and 59 percent do now, matching the high in five ABC/Post polls since January.



This may not be the best thing for Clinton: Loosely-affiliated Democrats, Bernie Sanders supporters and others less strongly supportive of her may be more apt to take a bye on voting if they feel confident she'll prevail without them.

At the same time, while six in 10 expect a Clinton win, fewer, 27 percent, think it'll be by a wide margin; a third instead think it'll be close. Again, though, confidence has grown; expectations of an easy win by Clinton are up by 8 points from early last month.

Twenty percent of Trump supporters and one in four Republicans see Clinton as the likely winner; it's 53 percent among independents, jumping to 88 percent among Democrats and 93 percent among her own supporters. Far fewer Trump supporters, 67 percent, are confident he'll win, as are just 62 percent of Republicans. And just 19 percent of Trump's voters think he'll win easily; more than twice as many Clinton supporters, 45 percent, see an easy win for their side.

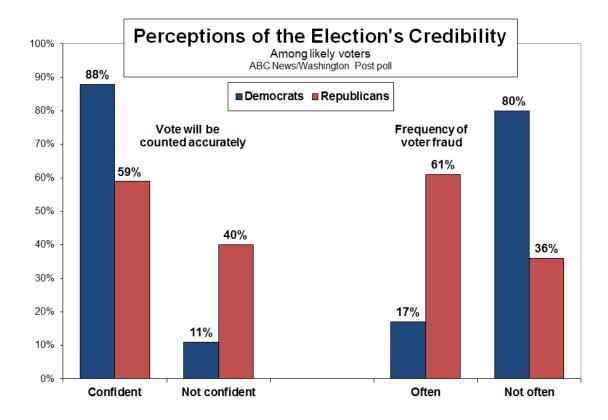
All	Think wil	ll win	Think will	win easily
	Clinton	Trump	Clinton	Trump
	59%	30	27%	9
Clinton supporters	94	1	45	*
Trump supporters	20	67	7	19
Democrats	88	6	47	2
Independents	53	33	21	13
Republicans	27	62	9	15

FRAUD – Results on vote fraud show how this frequent Trump theme resonates with his supporters – and not at all with Clinton's. That said, confidence in vote counting is not supreme in any group. Even among Democrats, a less-than-monolithic 63 percent are "very" confident that votes across the country will be counted accurately; that drops to just 38 percent of independents and a mere two in 10 Republicans.

It's also a rare political question on which whites and nonwhites are in similar places – just 41 percent of whites, and 47 percent of nonwhites, are very confident in the vote count.

Ninety-four percent of Clinton's supporters express confidence in the vote count, including 72 percent very confident. Just 52 percent of Trump supporters are confident – and a mere 16 percent are very confident that the votes nationally will be accurately counted.

	Vote Confident	count Not confident	Vote fr Often	aud happens Not often
All	71%	28	37%	59
Clinton supporters	94	5	9	87
Trump supporters	52	47	69	29
Democrats	88	11	17	80
Independents	62	36	43	54
Republicans	59	40	61	36



Partisan differences also are extreme on the question of vote fraud, such as a person voting multiple times or someone voting who is not eligible. Seven in 10 Trump supporters, 61 percent of Republicans, 61 percent of evangelical white Protestants and 58 percent of conservatives think this happens very or somewhat often. Just one in 10 Clinton supporters, 14 percent of liberals and 17 percent of Democrats agree.

Those gaps extend the potential impact of Trump's refusal to say whether he'd accept the outcome if Clinton were to win, raising the question of whether – Trump himself aside – his supporters would do so, or not.

METHODOLOGY – This ABC News/Washington Post poll was conducted by landline and cellular telephone Oct. 23-26, 2016, in English and Spanish, among a random national sample of 1,109 likely voters. Results have a margin of <u>sampling error</u> of 3 points, including the design effect. Partisan divisions are 37-28-29 percent, Democrats-Republicans-independents.

Q5 was asked Oct. 25-26 among 649 likely voters; those results have a 4-point error margin. Q6-7 were asked Oct. 24-26 among 961 likely voters; those results have a 3.5-point error margin.

The survey was produced for ABC News by <u>Langer Research Associates</u> of New York, N.Y., with sampling, data collection and tabulation by Abt-SRBI of New York, N.Y. See details on the survey's methodology <u>here</u>.

Analysis by Gary Langer.

ABC News polls can be found at ABCNEWS.com at http://abcnews.com/pollingunit.

Media contacts: Heather Riley, (212) 456-4396, or Julie Townsend, (212) 456-4934.

Full results follow.

*= less than 0.5 percent

1. (ASKED OF REGISTERED VOTERS) How closely are you following the 2016 presidential race: very closely, somewhat closely, not so closely, or not closely at all?

		Closel	у		Not close	ely	No
	NET	Very	Smwt	NET	Not so	At all	opinion
10/26/16 LV	V 93	64	29	7	4	3	*
10/25/16 LV	V 92	62	30	7	5	3	*
10/24/16 LV	V 93	65	28	7	4	2	*
10/23/16 LV	V 94	66	28	6	4	2	*
10/22/16 LV	V 94	71	23	6	4	2	*
10/13/16 LV	V 94	66	28	5	4	1	1
9/22/16 LV	V 92	60	32	8	5	3	*
9/8/16 LV	V 92	59	33	8	5	3	*
1/24/16 RV	V 84	39	45	16	10	6	*
11/19/15	75	30	45	25	13	12	*
Call for fu	ull trend	d.					

2. (ASKED OF REGISTERED VOTERS) I'd like you to rate the chances that you will vote in the presidential election in November: Are you absolutely certain to vote, will you probably vote, are the chances 50-50, or less than that?

					Don't think	Already	
	Certain	Probably	Chances	Less than	will vote	voted	No
	to vote	vote	50/50	that	(vol.)	(vol.)	op.
10/26/16 RV	78	6	4	3	*	8	*
10/25/16 RV	79	6	5	3	*	6	*
10/24/16 RV	78	7	5	4	1	5	*
10/23/16 RV	79	7	5	3	1	5	*
10/22/16 RV	80	7	5	2	1	5	*
10/13/16 RV	85	6	5	3	1	1	0
9/22/16 RV	83	7	6	3	*	0	*
9/8/16 RV	81	8	6	5	1	NA	*
8/4/16 RV	81	8	6	4	1	NA	*
7/14/16 RV	79	10	5	3	1	NA	1
6/23/16 RV	79	8	7	4	2	NA	*
5/19/16 RV	80	9	5	3	2	NA	*
Call for ful	l trend.						

3. (IF CERTAIN TO VOTE) If the presidential election were being held today and the candidates were [(Hillary Clinton and Tim Kaine, the Democrats), (Donald Trump and Mike Pence, the Republicans)], [(Gary Johnson and Bill Weld of the Libertarian Party) and (Jill Stein and Ajamu Baraka of the Green Party)], for whom would you vote? Would you lean toward [(Clinton and Kaine), (Trump and Pence)], [(Johnson and Weld) or (Stein and Baraka)]? (IF ALREADY VOTED) Confidentially and for statistical purposes only, did you vote for...?

NET LEANED VOTE PREFERENCE - LIKELY VOTERS

						None	Would	
	Hillary	Donald	Gary	Jill	Other	of these	not vote	No
	Clinton	Trump	Johnson	Stein	(vol.)	(vol.)	(vol.)	opinion
10/26/16	48	44	4	1	*	1	0	2
10/25/16	48	42	5	1	*	1	0	2
10/24/16	49	40	5	2	*	2	0	2
10/23/16	50	38	5	2	1	2	0	2
10/22/16	50	38	5	2	1	2	0	2
10/13/16	47	43	5	2	*	1	0	2
9/22/16	46	44	5	1	*	1	0	3
9/8/16	46	41	9	2	1	1	0	1
8/4/16	47	39	7	3	1	1	*	2
7/14/16	45	39	8	3	1	1	*	2
6/23/16	48	39	6	3	1	1	*	2

4. (IF NOT CLINTON OR TRUMP) If the only candidates were (Hillary Clinton and Tim Kaine, the Democrats) and (Donald Trump and Mike Pence, the Republicans), for whom would you vote? Would you lean toward (Clinton and Kaine) or toward (Trump and Pence)?

NET LEANED VOTE PREFERENCE - LIKELY VOTERS

			Other	Neither	Would not	No
	Clinton	Trump	(vol.)	(vol.)	vote (vol.)	opinion
10/26/16	50	45	1	1	1	2
10/25/16	51	44	1	2	1	1
10/24/16	51	43	*	2	2	1
10/23/16	53	41	1	3	2	1
10/22/16	53	42	1	3	1	1
10/13/16	50	46	*	2	1	1
9/22/16	49	47	*	1	2	1
9/8/16*	51	43	*	3	1	1
8/4/16**	51	44	1	2	0	1
7/14/16***	50	43	1	5	0	2
6/23/16	52	41	2	4	0	1
5/19/16	46	49	2	3	0	*

*9/8/16 and later Results based on total sample. Respondents who named Clinton or Trump in Q3 assigned to initial preference.

8/4/16 and earlier: If the presidential election were being held today and the candidates were (Hillary Clinton and Tim Kaine, the Democrats) and (Donald Trump and Mike Pence, the Republicans), for whom would you vote? Would you lean toward (Clinton and Kaine) or toward (Trump and Pence)? *7/14/16 and prior: "Hillary Clinton, the Democrat" and "Donald Trump, the

Republican."

5. (ASKED OF LIKELY VOTERS) Regardless of whom you support, who do you expect to win the election for president? (IF NAMED CLINTON/TRUMP) Do you think (she/he will win easily), or do you think (it will be close)?

	Expect Clinton will win			H	Expect Trump will win					
	NET	Easily	Close	No op.	NET	Close	Easily	No op.	Oth.	op.
10/26/16 LV	59	27	32	NA	30	21	9	NA	*	10
9/8/16 LV	57	19	37	2	29	23	6	*	1	12
5/19/16	50	NA	NA	NA	40	NA	NA	NA	1	9
3/6/16	59				36				1	4
1/24/16	54	"	"		42	"	"	"	1	3

6. (ASKED OF LIKELY VOTERS) How confident are you that the votes for president across the country will be accurately counted this year: very confident, somewhat confident, not too confident or not confident at all?

	More confident				Less confident				
	NET	Very	Somewhat	NET	Not too	Not at all	opinion		
10/26/16 LV	71	43	29	28	15	13	1		
9/8/16 LV	66	31	35	33	17	16	1		
12/19/04*	71	43	28	29	16	13	0		
10/27/04 LV	70	25	46	28	20	8	1		
*"were accura	tely c	ounted"							

7. (ASKED OF LIKELY VOTERS) Thinking about voter fraud - like the same person voting multiple times or someone voting who is not eligible - do you think this happens very often, somewhat often, occasionally or rarely?

	Often				Not often ·	Never	No	
	NET	Very	Somewhat	NET	Occasionally	Rarely	(vol.)	opinion
10/26/16 LV	37	17	21	59	24	35	2	2
9/8/16 LV	47	19	28	50	22	28	1	3

*** END ***