LANGER RESEARCH ASSOCIATES

SURVEY RESEARCH DESIGN . MANAGEMENT . ANALYSIS

Probability Samples, Convenience Samples, and the Future of Survey Research


Gary Langer

PAPOR – San Francisco - Dec. 9, 2010

My biases and background

 I'm a small businessman (newly minted) and a newsman (by temperament and training).

- I've run a lot of surveys (>700 in 25 yrs).
- I have no stock options in probability sampling, or any other kind.
- I'd like to give my clients the option of obtaining inexpensive data quickly.
- But I also only want to give them data and analysis in which they and I can be confident.
- •I'm chiefly interested in estimating population values.
- I want to know not only whether a methodology apparently works (empirically), but how it works (theoretically).



Good Data...

- Are powerful and compelling
- Rise above anecdote
- Lend credibility and authority
- Imply precision & scientific method
- Expand our knowledge and enhance our understanding
- Require disclosure adequate to understand and evaluate the means by which they were obtained

...and in estimating population values...

• Live in the house of inferential statistics



Not a new concept

A "criterion that a sample design should meet (at least if one is to make important decisions on the basis of the sample results) is that the reliability of the sample results should be susceptible of measurement. An essential feature of such sampling methods is that each element of the population being sampled ... has a chance of being included in the sample and, moreover, that that chance or probability is known."

Hansen and Hauser, POQ, 1945

A shared view

- "...the stratified random sample is recognized by mathematical statisticians as the only practical device now available for securing a representative sample from human populations…" Snedecor, *Journal of Farm Economics*, 1939
- "It is obvious that the sample can be representative of the population only if all parts of the population have a chance of being sampled." Tippett, *The Methods of Statistics*, 1952
- "If the sample is to be representative of the population from which it is drawn, the elements of the sample must have been chosen at random." Johnson and Jackson, *Modern Statistical Methods*, 1959
- "Probability sampling is important for three reasons: (1) Its measurability leads to objective statistical inference, in contrast to the subjective inference from judgment sampling. (2) Like any scientific method, it permits cumulative improvement through the separation and objective appraisal of its sources of errors. (3) When simple methods fail, researchers turn to probability sampling... Kish, *Survey Sampling*, 1965



The issues before us

•The condition of that house •The layout of others

We can start with a newsman's question...



What's the source? (aka standards and vetting)

THREATS AND RESPONSES: Blair and Bush, Still in Step

BRITAIN

Blair Pays a Price at Home For Supporting Bush on Iraq

By WARREN HOGE

LONDON, Jan. 26 — Prime Minister Tony Blair's moralizing diplomacy, his tough talk on Iraq and his steadfast loyalty to President Bush have gained him acceptance in the United States and an invitation to Washington this crucial week, but they have cost him popularity at home and hard-won influence in Europe.

In opinion surveys of the British public, a majority have been questioning his aggressive posture against Iraq and faulting him for being too subservient to the United States. Britons also increasingly accuse him of becoming distracted from the problems that affect their daily lives, like poor transportation, inattentive health services and rising

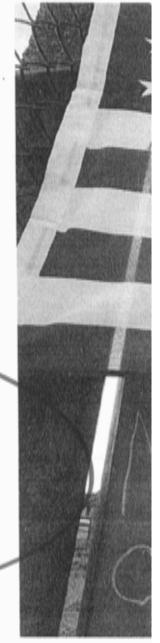


street crime.

Mr. Blair, who has sent 26,000 troops to the Persian Gulf, reiterated his position in an interview with David Frost on the BBC this morning. He made arguments for the need to disarm Saddam Hussein and to limit additional inspection time before action might be taken to weeks rather than the months being sought by other European leaders.

In the hours that followed, the network conducted a call-in survey on whether viewers had been persuaded of the need to go to war, and 66 percent said no. A poll in The Sunday Times of London recorded 68 percent giving the same response to the question, "Has Tony Blair convinced you Saddam Hussein is sufficiently dangerous to justify war?"

Abroad, Mr. Blair's projection of Britain's power in the world through its alliance with America is undercutting his parallel desire to leverage the country's power in its own



Copyright 2003 Times Newspapers Limited Sunday Times (London)

January 26, 2003, Sunday

SECTION: Features; News; 12

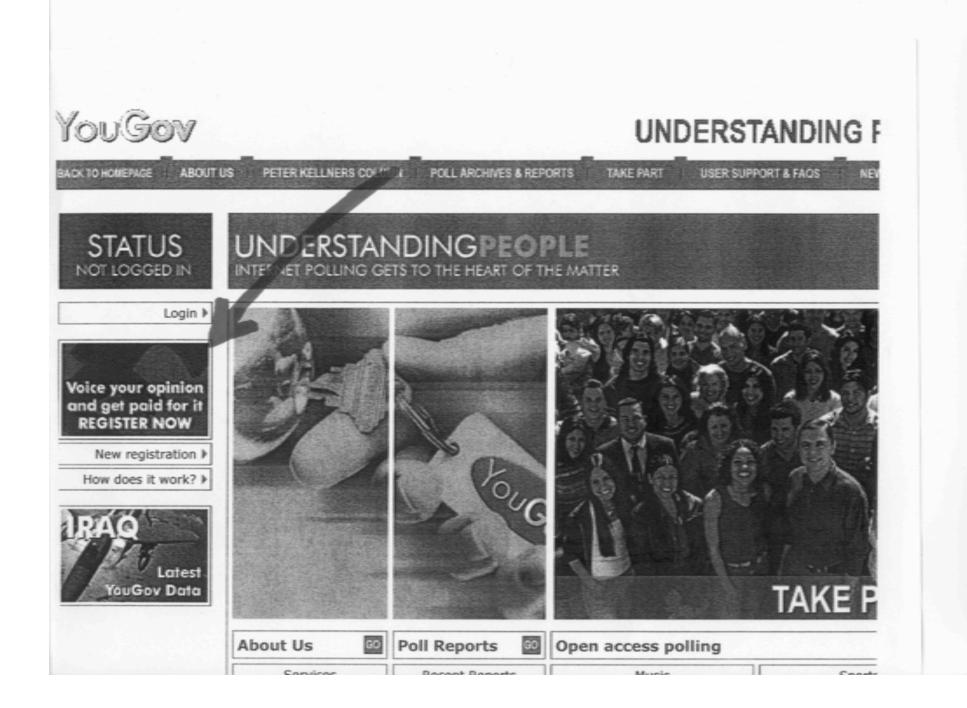
LENGTH: 312 words


HEADLINE: Blair fails to make a case for action that convinces public

BODY:

Tony Blair has failed to convince people in Britain of the need for war with Iraq, a poll for The Sunday Times shows. Even among Labour supporters, the prime minister has not yet made the case.

The poll of nearly 2,000 people by YouGov shows that only 26% say Blair has convinced them that Saddam Hussein is sufficiently dangerous to justify military action, against 68% who say he has not done so.





Greenfield



As a Greenfield Online member, Your opinions count more!

More surveys - Where you can express yourself More choice - Of important topics that interest you More influence - On the decisions of major companies

The industry leader

Being part of the number one online survey community gives you access to surveys from the most influential players in the marketplace.

Quality matters

Because of our global focus on quality practices, companies trust the results of our surveys and pay more attention to your opinions.

Free membership

We will never charge you for membership. And as an added bonus, our members often receive cash and sweepstakes entries to thank them for making a difference.

	Already a Member?
	Existing members login here
	Email:
	Password:
	Log In
	🗖 Remember me
	Forgot your Password?
	Not A Member?
	Click below to see if you qualify
	Join Now!
:	Click below to see if you qualify Join Now!

-----Original Message-----From: Students SM Team [mailto:alumteam@teams.com] Sent: Wednesday, October 04, 2006 11:27 AM Subject: New Job opening

Hi,

Going to school requires a serious commitment, but most students still need extra money for rent, food, gas, books, tuition, clothes, pleasure and a whole list of other things.

So what do you do? "Find some sort of work", but the problem is that many jobs are boring, have low pay and rigid/inflexible schedules. So you are in the middle of mid-terms and you need to study but you have to be at work, so your grades and education suffer at the expense of your "College Job".

Now you can do flexible work that fits your schedule! Our company and several nationwide companies want your help. We are looking to expand, by using independent workers we can do so without buying additional buildings and equipment. You can START IMMEDIATELY!

This type of work is Great for College and University Students who are seriously looking for extra income!

We have compiled and researched hundreds of research companies that are willing to pay you between \$5 and \$75 per hour simply to answer an online survey in the peacefulness of your own home. That's all there is to it, and there's no catch or gimmicks! We've put together the most reliable and reputable companies in the industry. Our list of research companies will allow you to earn \$5 to \$75 filling out surveys on the internet from home. One hour focus groups will earn you \$50 to \$150. It's as simple as that.

Our companies just want you to give them your opinion so that they can empower their own market research. Since your time is valuable, they are willing to pay you for it.

If you want to apply for the job position, please email at: job2@alum.com Students SM Team

-----Original Message-----From: Ipsos News Alerts [mailto:newsalerts@ipsos-na.com] Sent: Friday, March 27, 2009 5:12 PM To: Langer, Gary Subject: **McLeansville Mother Wins a Car By Taking Surveys**

McLeansville Mother Wins a Car By Taking Surveys

Toronto, ON- McLeansville, NC native, Jennifer Gattis beats the odds and wins a car by answering online surveys. Gattis was one of over 105 300 North Americans eligible to win. Representatives from Ipsos i-Say, a leading online market research panel will be in Greensboro on Tuesday, March 31, 2009 to present Gattis with a 2009 Toyota Prius.

Access the full press release at:

http://www.ipsos-na.com/news/pressrelease.cfm? id=4331&wt.mc_id=1110010&ce=gary.e.langer@abc.com&link=433 1&top=



- Opt-in online panelist
- 32-year-old Spanish-speaking female African-American physician residing in Billings, MT

How HI points Work

HarrisPollOnline[™] Rewards

You are not currently logged in to your account.

My HIpoints Account

What I Can Earn

Redeem My HIpoints

How HIppints Work

Because you are a valued Harris Poll Online panel member, we want to thank you for your continued support and participation in our surveys. This program is a fast and easy way to earn exciting rewards just by completing Harris Poll Online surveys. We will automatically create an account for you as soon as you complete an eligible survey. All you need to do is come to this site and login to activate your account.

HIpoints Support

Since we value your privacy, your personal information is not provided to third parties except for our agents who are working to mail your rewards. We have contracted with our agents to make sure your personal information remains private. Neither Harris Interactive, its agents, nor any other third parties will use your personal information to send any special product offers from outside companies.

Choose What You Want From a Variety of Great Rewards

When you reach a redemption level, you will be able to choose a reward from a Hippints Folio that includes a variety of merchandise and gift certificates. The reward that you choose will be sent directly to you or to the person designated on the delivery form **at absolutely no cost**.





Login | Terms & Conditions | Privacy Policy

Professional Respondents?

Among 10 largest opt-in panels:

- 10% of panel participants account for 81% of survey responses;
- 1% of participants account for 34% of responses.

Gian Fulgoni, chairman, comScore, Council of American Survey Research Organizations annual conference, Los Angeles, October 2006.

Questions...

- Who joins the club, how and why?
- What verification and validation of respondent identities are undertaken?
- What logical and QC checks (duration, patterning, data quality) are applied during DP?
- What weights are applied, and how? On what theoretical basis and with what effect?
- What level of disclosure is provided?
- What claims are made about the data, and how are they justified?

One claim: Convenience Sample MOE

- Zogby Interactive: "The margin of error is +/- 0.6 percentage points."
- Ipsos/Reuters: "The margin of error is plus or minus 3.1 percentage points."
- Kelton Research: "The survey results indicate a margin of error of +/-3.1 percent at a 95 percent confidence level."
- Economist/YouGov/Polimetrix: "Margin of error: +/- 4%."
- PNC/HNW/Harris Interactive: "Findings are significant at the 95 percent confidence level with a margin of error of +/- 2.5 percent."
- Radio One/Yankelovich: "Margin of error: +/-2 percentage points."
- Citi Credit-ED/Synovate: "The margin of error is +/- 3.0 percentage points."
- Spectrem: "The data have a margin of error of plus or minus 6.2 percentage points."
- Luntz: "+3.5% margin of error"

Rationale?

You Polimetrix What the world thinks

HOME	COMPANY	SERVICES	NEWS	CAREERS	CONTACT					
					/ 11700000	7				
HERBANNES										
				Ve had						
				N and	Jun 1	23				

Traditional phone-based survey techniques suffer from deteriorating response rates and escalating costs. YouGovPolimetrix combines technology infrastructure for data collection, integration with large scale databases, and novel instrumentation to deliver new capabilities for polling and survey research. (read more)

ABC News/Washington Post polls AAPOR RR3 2010 26% / 23% 2009 26 / 23 2008 29 2007 26 2006 28 2005 31 2004 32 2003 32

What the RRs raise

- Surveys based in probability sampling cannot achieve pure probability (e.g., 100% RR)
- Do their departures poison the well?

A Look at the Lit

Keeter et al., *POQ*, 2006: Comp. RR 25 vs 50

"...little to suggest that unit nonresponse within the range of response rates obtained seriously threatens the quality of survey estimates."

(See also Keeter et. al., POQ, 2000, RR 36 vs. 61)

Holbrook et. al., 2008 (in "Advances in Telephone Survey Methodology")

"Nearly all research focused on substantive variables has concluded that response rates are unrelated to or only weakly related to the distributions of substantive responses (e.g. O'Neil, 1979; Smith, 1984; Merkle et. al., 1993; Curtin et. al., 2000; Keeter et. al., 2000; Groves et. al., 2004; Curtin et. al., 2005)." Demographic comparison, 81 RDD surveys, 1996-2005; AAPOR3 RRs from 5% to 54%

"In general population RDD telephone surveys, lower response rates do not notably reduce the quality of survey demographic estimates. ... This evidence challenges the assumption that response rates are a key indicator of survey data quality..." Holbrook et. al.

Groves, *POQ*, 2006

"Hence, there is little empirical support for the notion that low response rate surveys de facto produce estimates with high nonresponse bias."

Conclusion

- The concern is not nonresponse per se, but differential nonresponse in terms of the variables under study.
- Research to date shows little substantive effect of nonresponse on variables of interest.
- Response rate is a poor indicator of data quality in a probability sample.

You Polimetrix What the world thinks

HOME	COMPANY	SERVICES	NEWS	CAREERS	CONTACT	
				_	/ 10700001	7
				VE A .		
				N and	WALCO I	1 SAL

Online Survey

Traditional phone-based survey techniques suffer from deteriorating response rates and escalating costs. YouGovPolimetrix combines technology infrastructure for data collection, integration with large scale databases, and novel instrumentation to deliver new capabilities for polling and survey research. (read more)



" 'Inside Research' estimates that spending on online market research will reach \$2.05 billion in the United States and \$4.45 billion globally this year (2009), and that data gathered online will account for nearly half of all survey research spending."

I asked Laurence Gold, the magazine's editor and publisher, what the industry is thinking.

"The industry is thinking fast and cheap," he said.

http://blogs.abcnews.com/thenumbers/2009/09/study-finds-trouble-for-internet-surveys.html

Not Everyone (e.g., the Dedeker rocket)

"I've been talking recently about the importance of highquality research to support business decision-making. It's vitally important for P&G. ... The area I feel is in greatest need of help is representative samples. I mention online research because I believe it is a primary driver behind the lack of representation in online testing. Two of the biggest issues are the samples do not accurately represent the market, and professional respondents."

Kim Dedeker

Head of Consumer & Market Knowledge, Procter & Gamble *Research Business Report*, October 2006

Enter Yeager, Krosnick, et. al., 2009

(See also Malhotra and Krosnick, 2006; Pasek and Krosnick, 2009

- Paper compares seven opt-in online convenience-sample surveys with two probability sample surveys
- Probability-sample surveys were "consistently highly accurate"
- Convenience-sample surveys were "always less accurate... and less consistent in their level of accuracy."
- Average absolute error (unweighted) 3.3 and 3.5 points in probability samples vs. 4.9. to 9.9 points in convenience samples
- Highest single error (weighted) 9 points in probability samples, 18 points in convenience samples
- Weighted probability samples sig. diff. from benchmarks 31 or 36 percent of the time for probability samples, 62 to 77 percent of the time for convenience samples.

ARF via Reg Baker, 2009

- Reported data on estimates of smoking prevalence: similar across three probability methods, but with as many as 14 points of variation across 17 opt-in online panels.
- "In the end, the results we get for any given study are highly dependent (and mostly unpredictable) on the panel we use. This is not good news."

AAPOR's "Report on Online Panels" April 2010

- "Researchers should avoid nonprobability online panels when one of the research objectives is to accurately estimate population values."
- "The nonprobability character of volunteer online panels ... violates the underlying principles of probability theory."
- "There currently is no generally accepted theoretical basis from which to claim that survey results using samples from nonprobability online panels are projectable to the general population. Thus, claims of 'representativeness' should be avoided when using these sample sources."

Further from the AAPOR report

- "Empirical evaluations of online panels abroad and in the U.S. leave no doubt that those who choose to join online panels differ in important and nonignorable ways from those who do not."
- "In sum, the existing body of evidence shows that online surveys with nonprobability panels elicit systematically different results than probability sample surveys in a wide variety of attitudes and behaviors." In available evidence, the opt-in online results "are generally less accurate."
- …"inherent and significant coverage error" …
 "considerable variation" across panels, "raising questions about the accuracy of the method."
- "The reporting of a margin of sampling error associated with an opt-in sample is misleading."

And Now Pasek and Krosnick 2010

- Comparison of opt-in online and RDD surveys sponsored by the U.S. Census Bureau assessing intent to fill out the Census.
- "The telephone samples were more demographically representative of the nation's population than were the Internet samples, even after post-stratification."
- "The distributions of opinions and behaviors were often significantly and substantially different across the two data streams. Thus, research conclusions would often be different."
- Average proportion of modal responses differed by 13 points, and up to 30 points (Some was mode, much was not); "The two data streams, therefore, often yielded very different portraits of the distributions of opinions and behaviors in the population."

Most troublingly...

- Problems in terms of relationships as well as pop. values.
- Instances "where the two data streams told very different stories about change over time ... over-time trends in one line did not meaningfully covary with over-time trends in the other line."
- Different relationships among variables "suggests that respondents in the Internet surveys were systematically different from or approached their tasks differently than did the telephone respondents."
- "This investigation revealed systematic and often sizable differences between probability sample telephone data and nonprobability Internet data in terms of demographic representativeness of the samples, the proportion of respondents reporting various opinions and behaviors, the predictors of intent to complete the Census form and actual completion of the form, changes over time in responses, and relations between variables."

Challenges in non-probability sampling are not exactly a new concept

"Diagoras, surnamed the Atheist, once paid a visit to Samothrace, and a friend of his addressed him thus: 'You believe that the gods have no interest in human welfare. Please observe these countless painted tablets; they show how many persons have withstood the rage of the tempest and safely reached the haven because they made vows to the gods.'

"Quite so,' Diagoras answered, 'but where are the tablets of those who suffered shipwreck and perished in the deep?"

"On the Nature of the Gods," Marcus Tullius Cicero , 45 B.C. cited by Kruskal and Mosteller, *International Statistical Review*, 1979

Can it be 'fixed?'

- Bayesian analysis?
 - What variables? How derived?
- Sample balancing?
 - "The microcosm idea will rarely work in a complicated social problem because we always have additional variables that may have important consequences for the outcome." (See handout)

Gilbert, Light and Mosteller, Statistics and Public Policy, 1977

"The Chairman" is said to have asked his researcher whether an assessment of a parking lot reflects "a truly random sample of modern society."

Maybe not, the researcher replied, "'but we did the best we could. We generated a selection list using a table of random numbers and a set of automobile ownership probabilities as a surrogate for socio-economic class. Then we introduced five racial categories, and an equal male-female split. We get a stochastic sample that way, with a kind of 'Roman cube' experimental protocol in a three-parameter space.' '

"It sounds complicated," said the Chairman.

"Oh, no. The only real trouble we've had was when we had to find an Amerindian woman driving a Cadillac."

Hyde, *The Chronicle of Higher Education*, 1976 cited by Kruskal and Mosteller, *International Statistical Review*, 1979

Some say you can

"The survey was administered by YouGovPolimetrix during July 16-July26, 2008. YouGovPolimetrix employs sample matching techniques to build representative web samples through its pool of opt-in respondents (see Rivers 2008). Studies that use representative samples yielded this way find that their quality meets, and sometimes exceeds, the quality of samples yielded through more traditional survey techniques."

Perez, Political Behavior, 2010

AAPOR's task force says you can't

"There currently is no generally accepted theoretical basis from which to claim that survey results using samples from nonprobability online panels are projectable to the general population. Thus, claims of 'representativeness' should be avoided when using these sample sources."

AAPOR Report on Online Panels, 2010

It has company

•"Unfortunately, convenience samples are often used inappropriately as the basis for inference to some larger population."

•"...unlike random samples, purposive samples contain no information on how close the sample estimate is to the true value of the population parameter."

•"Quota sampling suffers from essentially the same limitations as convenience, judgment, and purposive sampling (i.e., it has no probabilistic basis for statistical inference)."

• "Some variations of quota sampling contain elements of random sampling but are still not statistically valid methods."

Biemer and Lyberg, Introduction to Survey Quality, 2003

Even among the ink-stained wretches

•ABC News: "Methodologically, in all or nearly all cases we require a probability sample, with high levels of coverage of a credible sampling frame. Self-selected or so-called 'convenience' samples, including internet, e-mail, 'blast fax,' call-in, street intercept, and non-probability call-in samples do not meet our standards for validity and reliability, and we recommend against reporting them."

•*The New York Times:* "Self-selected or 'opt-in' samples — including Internet, e-mail, fax, call-in, street intercept, and non-probability mail-in samples — do not meet The Times's standards regardless of the number of people who participate."

•*The Associated Press:* "Only a poll based on a scientific, random sample of a population – in which every member of a population has a known probability of inclusion – can be used as a reliable and accurate measure of that population's opinions."

•*The Washington Post:* "Only polls conducted using a "probability sample" are reliable. ...No poll where respondents 'opt-in' by choosing to participate without being randomly selected produces good data."

And the Future?

In probability sampling:

- Continued study of response-rate effects.
- Concerted efforts to maintain response rates.
- Renewed focus on other data-quality issues in probability samples, e.g. coverage.
- Development of probability-based alternatives, e.g. mixed-mode ABS.

The Future, Cont.

In convenience sampling:

- Continued study of appropriate uses (as well as inappropriate misuses) of convenience-sample data.
- Continued evaluation of well-disclosed, emerging techniques in convenience sampling.
- The quest for an online sampling frame.

LANGER RESEARCH ASSOCIATES

SURVEY RESEARCH DESIGN . MANAGEMENT . ANALYSIS

Thank you!

Addendum: Handout

"People often suggest that we not take random samples but that we build a small replica of the population, one that will behave like it and thus represent it. ... When we sample from a population, we would like ideally a sample that is a microcosm or replica or mirror of the target population – the population we want to represent. For example, for a study of types of families, we might note that there are adults who are single, married, widowed, and divorced. We want to stratify our population to take proper account of these four groups and include members from each in the sample. ... Let us push this example a bit further. Do we want also to take sex of individuals into account? Perhaps, and so we should also stratify on sex. How about size of immediate family (number of children: zero, one, two, three...) – should we not have each family size represented in the study? And region of the country, a size and type of city, and occupation of head of household, and education, and income, and... The number of these important variables is rising very rapidly, and worse yet, the number of categories rises even faster. Let us count them. We have four marital statuses, two sexes, say five categories for size of immediate family (by pooling four or over), say four regions of the country, and six sizes and types of city, say five occupation groups, four levels of education, and three levels of income. This gives us in all $4 \times 2 \times 5 \times 4 \times 6 \times 5 \times 4 \times 3 = 57,600$ possible types, if we are to mirror the population or have a small microcosm; and one observation per cell may be far from adequate. We thus may need hundreds of thousands of cases! ... We cannot have a microcosm in most problems. ... The reason is not that stratification doesn't work. Rather it is because we do not have generally a closed system with a few variables (known to affect the responses) having a few levels each, with every individual in a cell being identical. To illustrate, in a grocery store we can think of size versus contents, where size is 1 pound or 5 pounds and contents are a brand of salt or a brand of sugar. Then in a given store we would expect four kinds of packages, and the variation of the packages within a cell might be negligible compared to the differences in size or contents between cells. But in social programs there are always many more variables and so there is not a fixed small number of cells. The microcosm idea will rarely work in a complicated social problem because we always have additional variables that may have important consequences for the outcome."

-Gilbert, Light and Mosteller, Statistics and Public Policy, 1977